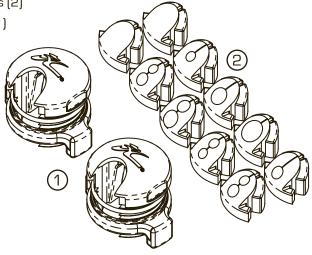
## Thru-Hull Plug Instructions



## **Parts**

1. Plug Assemblies (2)

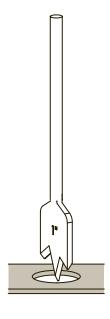




## Installation



Drill a 1" hole where you would like to pass the wire through the hull.





Choose the correct plug for your wire size and insert the wire by opening the plug along the slit.

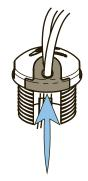






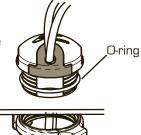
Press the new plug with the wire installed into the plastic plug, making sure it fits properly.

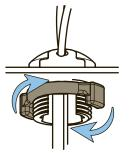






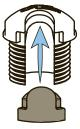
Bolt the thru-hull wire assembly to the hull using the nut, making sure the o-ring is installed.







If you decide to remove the wire from the plug, insert the solid plug and re-install to seal the hole.



Hobie Cat Company Oceanside, California, USA 1-800-HOBIE-49 hobiecat.com

Hobie Cat Australasia Huskisson, New South Wales Australia 1-800-4-HOBIE hobiecat.com.au

Hobie Kayak Europe Stellendam, The Netherlands +31[0]187 499 440 hobie-kayak.com

